

A YEAR IN REVIEW

September 1, 2022 to August 31, 2023



149,909 Total number of hampers distributed to Calgarians through all of our programs.



1,320,635

Pounds of food distributed through Food Link program to 56 partner organizations with a value of \$4,263,848.



91%

Of our donations come from our 360 food industry partners. We rescued 13,327,753 pounds of quality food with a value of \$41,815,532.



4,780

Total number of people connected with and guided to 93 programs across 62 community partners to receive help beyond food.









& Grants







Government



A YEAR IN REVIEW

September 1, 2022 to August 31, 2023

Volunteers

Clients



Volunteers accounted for **62%** of the Calgary Food Bank's workforce giving **146,122** hours of time.

1,770 Group Shifts **26** Volunteer Roles

468 Hours A Day

163 Volunteers A Day

Hampers



144,760 Emergency Food

4,785 Weekends And More

22,195 Baby

364 Welcome Home



88,399

Unique clients served through Emergency Food Hampers.

Going to the Calgary Food Bank was like going to visit a friend' s house to ask for a bit of help, I was overwhelmed and incredibly humbled by the whole experience.

-Client Quote

Client Demographic Breakdown:

64% Families 36% Individuals

34% Children
31% Working
7% Single Parents
4% Seniors

Top 3 reasons for using the Calga

Top 3 reasons for using the Calgary Food Bank:

Fixed Government Benefits: **24%**

Unemployed/Looking for Work: 20%

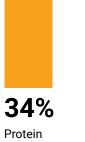
Full-Time Income Insufficient: **16%**

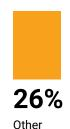
What's In A Hamper

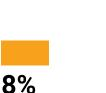
32%

Fruits &

Veggies







Whole

Grains



\$3.50

Worth of food can be distributed for every dollar donated.